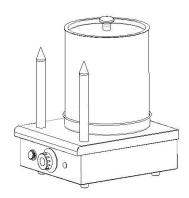
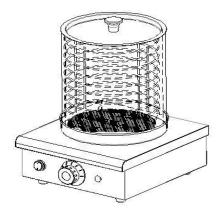
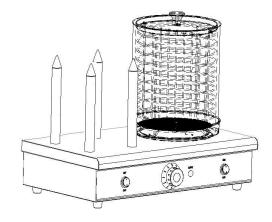
Hot Dog Warmer

Manual







Dear user:

Welcome your selecting of our product.Please read the manual carefully before you install and use the product and feel free to contact us if you have any suggestion with it.

1. Instructions

(1).Remove the package and wipe the product with wet cloth

(2).It is normal that it may appear a little smog at the first time used.

(3.) The two(three,four) heating tubes is control by the left switch ,and it is heating through PTC, with auto-thermostat function.

(4).The temperature of the water dish is controlled by the thermostat fixed in the middle.

(5). The master switch of the water dish is on the right.

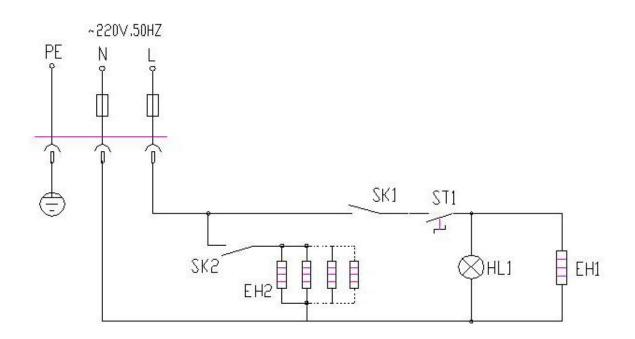
2. Applicability

It is suitable for the snack store,hotel,restaurant,bus station,airport ETC

3. Product Parameter

Model	Voltage	Power	Products Size
HDW-0	AC 220~240V	450W	26X29X41cm
HDW-2	AC 220~240V	500W	33X29X41cm
HDW-4	AC 220~240V	550W	48X28X41cm

4. Electrical Diagram



5. Maintenance

- (1).Cut off the power supply before cleaning to avoid of the accident.
- (2).To wipe the product and the power line with un-corrosion cleanser after used,water flush is forbidden and this would destroy the function of the product.
- (3).Keep the machine clean and put it in the well- ventilated ,un-corrosion place when you don't use at a short time.